

- Ralph's Responders

Go-Bag

Inventory for this bag

- 1 Ralph's Responders Go-Bag Reference Guide
- 2 tow straps 30'x4"
- 2 ropes 20'
- 1 collapsible hook
- 2 rope halters with leads
- 1 foam pad(head protection)
- 1 towel
- 1 tarp(for placing equipment on or covering dead animals)
- 1 pack ID bands
- 1 small bucket
- 1 Ralph's rattle(shake or rattle in bucket to get animals attention as if its food)

Responder's Personal Equipment suggestion list

- Helmet
- Close toed shoes/boots
- Leather gloves
- Disposable gloves
- Flashlight
- Multi-tool with knife and pliers
- First aid kit(including stethoscope and thermometer)

- Duct tape
- Water hose
- Blue dawn soap
- Brush
- Fly spray
- Sunscreen
- Notepad and pen
- Camera

Tying a Rope Halter







Quick Release Halter









Knots- Alpine butterfly

- Puts a loop in rope at any spot
- Can be used to make pull handles on long rope
- Can be used on a tie line to separate animals



Twist 1



Twist 2



Fold top loop down





Push folded loop through back of bottom loop and pull through

Tom Fools knot

 Can be used to hobble animals legs together to move or manipulate









Tips


- Take vitals on the animal and call a veterinarian ASAP
- Medically check and stabilize animal before moving
- Designate a safety person
- Designate an animal handler to stay at the head and watch animal
- Collect contact information from the owner
- Write down animals permanent identification, color and markings, any behavior issues(kicker, cribber), and diet/medications
- Take photos
- Before any drag, be sure to protect the animals head by placing something, such as a foam pad, underneath it

Sideways Drag






Forward Assist



Backwards drag

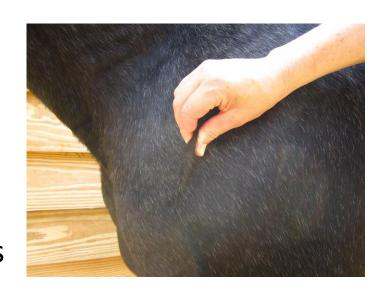


Flipping a cast horse



Equine TPR

- Hydration- pinch test on shoulder with 1-2 second snap back
- Capillary Refill- thumb press on gums with 1-3 second color return
- Temperature- 99.5-101.5°F
- Pulse- 28-40 beats/min
- Respiration- 8-16 breaths/min
- *General recommendations for standard adult horse







Tribute to Ralph



This large animal go bag is in tribute to a trusty bay horse named Ralph. Owned by LSART responder Sara, he made an amazing working partner. He helped train many responders by being such a bomb-proof horse that he didn't need sedation for training exercises, such as to be washed by groups of students in full body PPE. Having such a patient, calm, and collected live animal made hands on training stress free. He will be dearly missed and a horse that will never be forgotten. 2001-2015 Asleep on his hillside.

This reference guide is meant to be used by trained large animal rescue personnel only

Special thank you to Cindy Meeker

Vitals from-

The Research Staff of Equine Research Publications. *Veterinary Treatments and Medications for Horsemen*. Ed. Don M. Wagoner. Tyler, TX: Equine Research Publications, 1982. Print.